

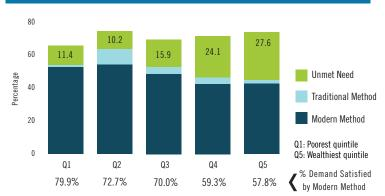
KEY FAMILY PLANNING INDICATORS

Select Family Planning Indicators Across Recent Surveys (Women in Union and All Women, Ages 15-49)							
	Indonesia DHS (IDHS) 2012		PMA2015/ South Sulawesi-R1				
	All Women	Women in Union	All Women	Women in Union			
Contraceptive Prevalence Rate (CPR)							
All Methods CPR	45.7	61.9	33.5	49.4			
Modern Method Use mCPR	42.7	57.9	30.8	45.4			
Long Acting CPR	7.9	10.6	4.7	6.8			
Total Unmet Need*	8.4	11.4	12.5	18.4			
For Limiting	5.1	6.9	6.4	9.0			
For Spacing	3.3	4.5	6.1	9.4			
Total Demand	54.1	73.2	46.0	67.8			
Demand Satisfied by Modern Method (%)	79.0	79.1	67.0	67.0			

Fertility Indicators (All Women)				
	IDHS 2012	PMA2015/ South Sulawesi-R1		
Total Fertility Rate	2.6	2.09		
Recent Births Unintended* (%)	13.6	17.0		
Wanted Later	6.5	15.1		
Wanted No More	7.1	1.9		

^{*} Indicator measurement based on different questions posed in the DHS and PMA2020

Current Use and Unmet Need Among Women in Union of Reproductive Age, by Wealth Quintile





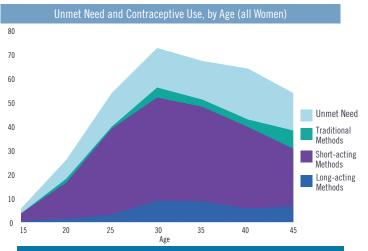
PV42 2*

PMA2015/SOUTH SULAWESI-R1

PERFORMANCE, MONITORING & ACCOUNTABILITY 2020

PMA2020 is a project that uses innovative mobile technology to support low-cost, rapid-turnaround, nationally representative surveys to monitor key indicators for family planning. The project is implemented by local university and research organizations in eleven countries, deploying a cadre of female resident enumerators trained in mobile-assisted data collection. PMA2020/Indonesia is led by the National Population and Family Planning Board of Indonesia (BKKBN) in collaboration with field implementation teams at three top Indonesian Universities - Universitas Gadjah Mada (UGM), Universitas Hasanuddin (UNHAS) and Universitas Sumatera Utara (USU). Overall direction and support is provided by the Bill & Melinda Gates Institute for Population and Reproductive Health at the Johns Hopkins Bloomberg School of Public Health though a grant from the Bill & Melinda Gates Foundation.

For more information on PMA2020 please visit http://www.pma2020.org



Current Modern Method Mix Among Contraceptive Users in Union

Male condoms 2.3%

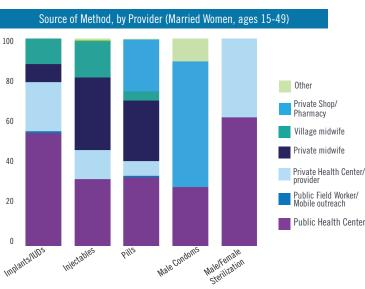
Female Sterilization 3.2%

Implants 8.0%

Injectables 59.3%

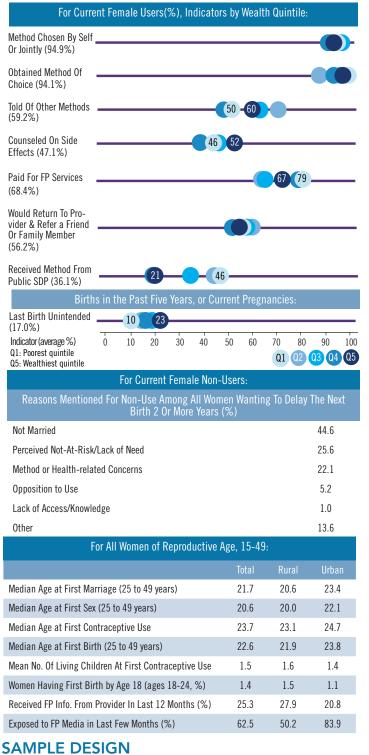
mCPR: 45.4%

Unmet Need: 18.4%

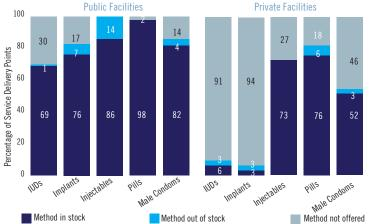


PMA2015/SOUTH SULAWESI/INDONESIA-R1

INDICATORS FOR ACCESS, EQUITY, QUALITY AND CHOICE







Percent of Public Facilities Offering at Least 3 or 5 Modern Contraceptive Methods, by Facility Type

Facility Type	3 or more methods (n=91)	5 or more methods (n=60)
Hospital	100.0	95.8
Health Center	100.0	70.2
Sub-health Center	93.8	18.8
Village Health Post	80.0	0.0
Total	97.8	64.5

Service Delivery Points (n=128; 93 public, 35 private)

	Public	Private	Total
Among All Service Delivery Points:			
Offering Family Planning (%)	100.0	94.3	98.4
With Mobile Teams Visiting Facility In Last 12 Months (%)	61.3	0.0	44.5
Supporting CHWs From This Service Delivery Point (%)	46.2	2.9	34.4
Among Service Delivery Points Offering Family Planning Services:			
Average Number Of Days Per Week Family Planning Is Offered	5.8	6.6	5.9
Offering Female Sterilization (%)	30.1	3.0	23.0
Offering Family Planning Counseling/Services To Adolescents (%)	22.6	0.0	16.7
Charging Fees For Family Planning Services (%)	23.7	84.8	39.7
Percent Integrating Family Planning Into Their:			
Maternal Health Services (among all offering maternal health services)	100.0	100.0	100.0
HIV Services (among all offering HIV services)	76.7	100.0	78.3
Post-Abortion Services (among all offering post-abortion services)	100.0	100.0	100.0

The first round of data collection for PMA2020 in Indonesia used a multi-stage cluster design with province at the first and census blocks at the second stage. The number of enumeration areas (EAs) determined to provide a national estimate of modern contraceptive prevalence with 1.5% margin of error and 2.0% for urban-rural strata, was 312 census blocks. The Indonesian Central Bureau of Statistics (BPS) drew a sample of 372 EAs from its master sampling frame to accommodate an oversample for one province (South Sulawesi with 60 EAs) and one district (Makassar, with 37 EAs). In each EA, the survey team listed and mapped households and public and private health facilities and randomly selected 35 households and up to 3 private service delivery points. Each Resident Enumerator contacted 35 households for interview, enumerated all household occupants, and interviewed all eligible females age 15 to 49 in each household. Field Supervisors interviewed three levels of public health facilities assigned to provide services to residents of each of the selected EAs residents. The final provincial sample for South Sulawesi included 2,090 households, 1,958 females and 128 health facilities. Data collection was conducted between June and August 2015.









